

203-447 kW (272-600 bhp) at 1500-2100 rpm



The engine company.


Superiority is the sum of all the details.

With a long maritime tradition and the sound basis of a leading engine manufacturer DEUTZ engines have an international reputation as reliable, durable and efficient propulsion units for work boats as well as commercial vessels and their auxiliary drives.

The requirements of the engines for the main and auxiliary drives of ships vary. But the key expectations are quite simple: Economy and availability are of the most important for every application.

In order to strengthen our customers' position in the maritime sector we have concentrated on the field of compact engines for marine propulsion and auxiliary drives. The 1015M series reflects the engine manufacturer know-how of DEUTZ in marine applications. Technically mature and state-of-the-art in engine development, our engines offer the security and reliability in everyday use that our customers demand.

DEUTZ drives also set high standards where economy is concerned. Because in addition to state-of-the-art engine construction criteria and a practical design our drives also feature an exemplary cost/benefit ratio. Great economic values and excellent exhaust gas emissions for the benefit of the environment are all part of the DEUTZ standard.



Features

Modern water-cooled, four-stroke, 6 and 8-cylinder engines in V configuration | water-cooled turbocharger and exhaust manifold | gear-driven power take-offs | modern injection system with mechanical speed governor | electronic speed governor for genset drives | charge air cooling by engine coolant | innovative multi-parallel cooling system[®] | compact dimensions

Your benefits

- Low maintenance costs due to heat exchanger as plate cooler.
- The innovative cooling system reduces the fuel consumption and is a further example of the high reliability.
- Low noise emissions eliminate complex attennation.
- High reliability and durability due to integrated pipes.
- Classification by all leading classification societies.
- All engines comply with IMO regulations; engines with charge air cooler (MC engine types) comply with ZKR II, EU stage II (2004/26/EG) and US-EPA Marine Tier 2.
- The particle emissions in the MC engine types fall 30 % below the limit value specified in the ZKR II.

Engine description

Type of cooling:	single-circuit mixture cooling as indirect cooling (DEUTZ Multi-Parallel Cooling system) in raw water cooling with built-on plate heat exchanger, circulation coolant pump, compensation tank, thermostat and raw water pump. In keel cooling with coolant circulation pump and integrated thermostat. Integrated compensation tank as an option		
Crankcase:	cast iron crankcase with replacable wet liners		
Crankcase breather:	closed version, vacuum-pressure regulator		
Cylinder head:	single cylinder heads of cast iron in cross flow version		
Valve arrangement/ control:	hanging in the cylinder, four valves per cylinder, actuated by tappets, push rods and rocker arms, driven by gears and central camshaft		
Piston:	three-ring aluminium piston with cooling channel and ring carrier for the top ring groove		
Piston cooling:	by cooling oil by means of spray nozzles		
Con rod:	drop-forged steel		
Crankshaft:	drop-forged steel, with bolted on counterweights, V6 with split pins offset 30°		
Crankshaft and big end bearing:	tri-metal plain bearing		
Camshaft:	steel camshaft		
Turbocharging:	two water-cooled turbochargers and poss. charge air cooler on the flywheel side		
Exhaust manifold:	water-cooled exhaust manifold		
Rotary vibration damper:	viscosity vibration damper		
Lubricating system: optional	forced-feed lubrication with gear pumps, lubricating oil cooler integrated in the engine, paper fine filter as exchangeable cartridge in the main lubricating oil stream, duplex change over filter		
Injection pump/ controller:	in-line fuel injector with mechanical (for variable speed) or electronic (for genset) controller		
Injection lines:	double walled injection lines for high pressure lines as an option		
Fuel system:	mechanical piston pump, exchangeable cartridge for fuel filter, optional duplex change over filter		
Generator:	three-phase current generator 28 V / 55 or 80 Ampere		
Starter:	24 V/5,4 kW		
Heater:	connection possibility for heater or hot water boiler to the engine cooling circuit		
Range of variants:	hydraulic pumps, flywheels, connection housing SAE 1 standard, oil pans, air filters, engine feet with elastic mounts, starters, generators, engine control system, ship gear		

Technical data

	BF6M1015M	BF6M1015MC	BF8M1015MC
	6	6	8
mm in	132/145 5.19/5.71	132/145 5.19/5.71	132/145 5.19/5.71
l cuin	11.91 727	11.91 727	15.87 968
	17	17	17

Powers for ship engines		BF6M1015M	BF6M1015MC	BF8M1015MC
acc. to power group A at 1800 rpm	kW bhp	203 272	272 365	364 488
at 1900 rpm	kW bhp	214 287	287 385	383 514
at 2100 rpm	kW bhp	214 287	287 385	383 514
acc. to power group B				200 (410*) 500 (500*)
at 1800 rpm	kW bhp	207 (228*) 278 (306*)	285 (313*) 380 (417*)	380 (418*) 509 (560*)
at 1900 rpm	kW bhp	218 (240*) 292 (322*)	300 (330*) 400 (440*)	400 (440*) 536 (590*)
at 2100 rpm	kW bhp	218 (240*) 292 (322*)	300 (330*) 400 (440*)	400 (447*) 533 (600*)

Powers for on-board units		BF6M1015M	BF6M1015MC	BF8M1015MC
at 1500 rpm – G ("N")	kW bhp	195 (210) 260 (280)	250 (285) 333 (380)	333 (380) 446 (510)
at 1800 rpm – G ("N")	kW bhp	211 (228) 281 (304)	271 (310) 361 (413)	362 (413) 483 (551)

* not classifiable

on-board units:

Power group A: Blocked useful power for unlimited continous operation, SCFN (ICFN^{**}) or MCFN according to ISO 3046-1. Utilisation > 80 %, operating time > 3000 hours.

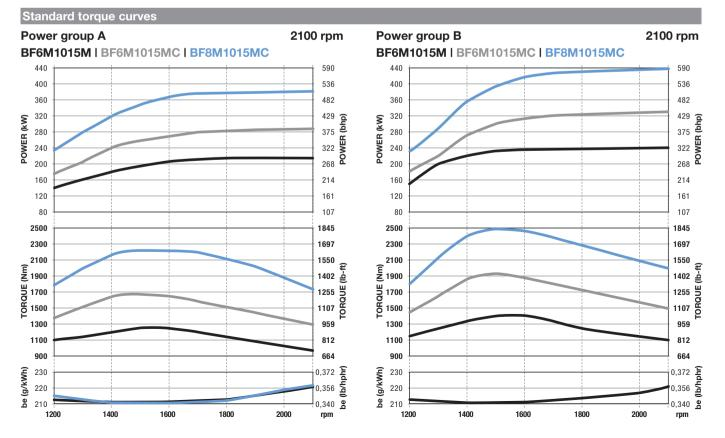
Power group B:Blocked useful power for unlimited continous operation, SCFN (ICFN**) according to ISO 3046-1.
Utilisation < 70 %, operating time < 3000 hours per year.</th>Powers for"G" continous power, SCXN (ICXN**) or MCXN according to ISO 3046-1. Overloadable by 10 % for

"G" continous power, SCXN (ICXN**) or MCXN according to ISO 3046-1. Overloadable by 10% for 1 hour within 12 hour operation.

"N" continous power, SCXN (ICXN**) according to ISO 3046-1. Overloadable by 10% for 1 hour within 12 hour operation. Perm. av. utilisation $\leq 80\%$.

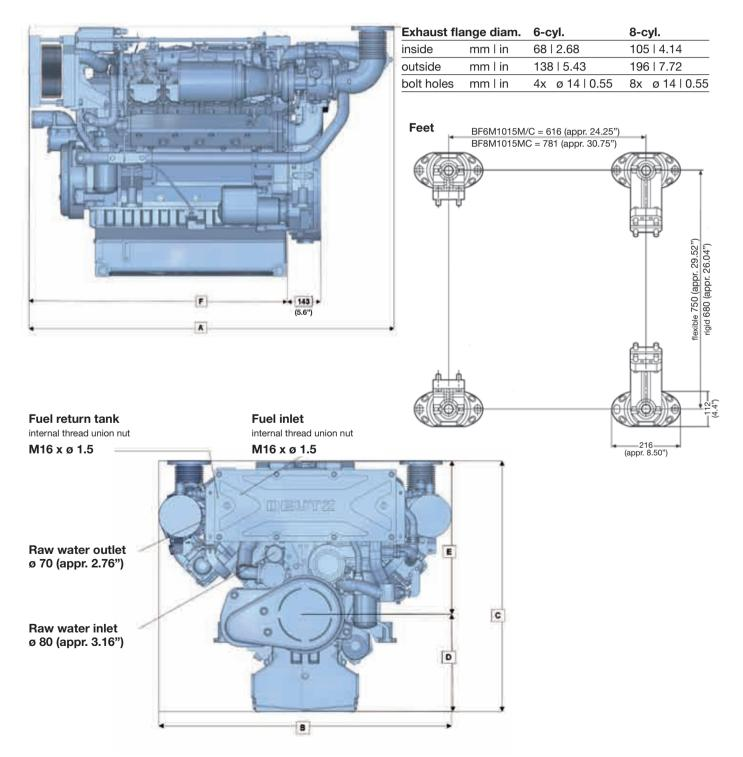
** valid for engines without charge air cooler (standard reference conditions)

The data on this data sheet are for information purpose only and are not binding values. The data in the offer is decisive.



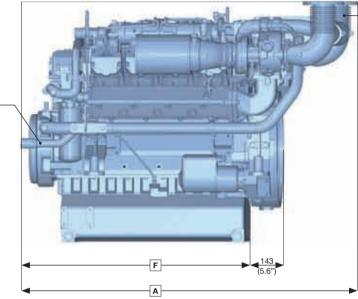
Raw water cooling

Dimensions		BF6M1015M	BF6M1015MC	BF8M1015MC
A	mm in	1379 54.27	1482 58.32	1650 64.93
В	mm l in	1316 51.79	1316 51.79	1334 52.50
С	mm l in	1159 45.61	1138 44.78	1057 41.59
D	mm in	462 18.18	443 17.43	360 14.17
E	mm in	697 27.43	695 27.35	697 27.43
F	mm l in	1008 39.67	1008 39.67	1187 46.71
Weight		BF6M1015M	BF6M1015MC	BF8M1015MC
Weight dry incl. heat exchanger	kg Ibs	1080 2381	1180 2601	1380 3042



Keel cooling

Dimensions		BF6M1015M	BF6M1015MC	BF8M1015MC
A	mm l in	1238 48.74	1375 54.13	1540 60.63
В	mm l in	1316 51.81	1316 51.81	1334 52.52
С	mm in	1139 44.84	1139 44.84	1061 41.77
D	mm in	462 18.19	462 18.19	360 14.17
E	mm in	677 26.65	677 26.65	701 27.60
F	mm l in	867 34.13	901 35.47	1066 41.97
Weight		BF6M1015M	BF6M1015MC	BF8M1015MC
Weight incl. keel cooling	kg lbs	1020 2250	1110 2448	1310 2888



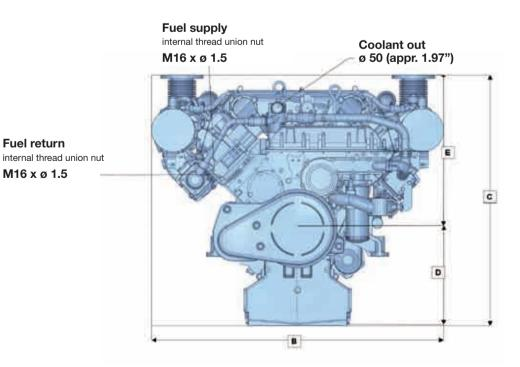
Exhaust flange diam.

	•	6-cyl.	8-cyl.
inside	mm	68	105
	in	2.68	4.14
outside	mm	138	196
	in	5.43	7.72
bolt holes	mm	4x ø14	8x ø14
	in	4x ø0.55	8x ø0.55

Coolant in ø 50 (appr. 1.97")

Fuel return

M16 x ø 1.5



Good service is not a question but the answer.



Our customers demand highest product quality and a clearly predictable performance of our engines economically and ecologically. Everywhere in the world and under all conditions. We are well prepared for this because our service and after-sales departments have a broad, technically sound basis.

680 service partners in 130 countries serve our customers day and night supported by three Logistics Centres in which about 160,000 spare parts items ensure fast repair of the engine in all cases.

This guarantees optimum support of all DEUTZ engines throughout their livecycle. Our intensively trained and highly motivated service personnel ensures competent consulting and fast assistance for all types of problems. Individual service and maintenance contracts, quick delivery of spare parts and excellent training offers round off this convincing offer because at DEUTZ you buy more than just the engine.

Rely exclusively on original DEUTZ spare parts because they are specially designed and manufactured for DEUTZ engines as the original components upon delivery.

Our spare parts are tested and optimised continuously and have been designed for your special application in many cases and are not available in this form on the "grey" market by independent third party suppliers. Protect your warranty claims and the performance and life of your DEUTZ engine. Because your DEUTZ only stays a DEUTZ with original spare parts.

DEUTZ worldwide:

www.deutz.com



DEUTZ AG

Ottostr. 1 51149 Cologne, Germany Phone: +49 (0) 221 822-0 Telefax: +49 (0) 221 822-5850 E-Mail: info@deutz.com www.deutz.com

DEUTZ Corporation 3883 Steve Reynolds Blvd. Norcross, GA 30093, USA Phone: +1 770 564 7100 Telefax: +1 770 564 7222 E-Mail: engines@deutzusa.com www.deutzusa.com

DEUTZ AG Beijing Office 207 CITIC Building Jian Guo Men Wai Dajie, 100004 Beijing, P.R. China Phone: +86 10 65 00 64 44 Telefax: +86 10 65 12 00 42 E-Mail: dbj@deutz.com.cn www.deutz.com.cn

DEUTZ Asia-Pacific (Pte) Ltd.

11 Kian Teck Road 628768 Singapur Phone: +65 62 68 53 11 Telefax: +65 62 64 17 79 E-Mail: dap@deutz.com www.deutz.com

DEUTZ Australia Pty. Ltd.

41 Woodlands Drive 3195 Braeside Vic, Australia Phone: +61 3 9586 9600 Telefax: +61 3 9580 4090 E-Mail: deutzoz@deutz.com www.deutz.com



The engine company.